ORIGINAL ARTICLE

A Randomized Trial of Nighttime Physician Staffing in an Intensive Care Unit

Meeta Prasad Kerlin, M.D., M.S.C.E., Dylan S. Small, Ph.D., Elizabeth Cooney, M.P.H., Barry D. Fuchs, M.D., Lisa M. Bellini, M.D., Mark E. Mikkelsen, M.D., M.S.C.E., William D. Schweickert, M.D., Rita N. Bakhru, M.D., Nicole B. Gabler, Ph.D., M.H.A., Michael O. Harhay, M.P.H., John Hansen-Flaschen, M.D., and Scott D. Halpern, M.D., Ph.D.

ABSTRACT

BACKGROUND

Increasing numbers of intensive care units (ICUs) are adopting the practice of nighttime intensivist staffing despite the lack of experimental evidence of its effectiveness.

From the Pulmonary, Allergy, and Critical Care Division, Department of Medicine (M.P.K., B.D.F., L.M.B., M.E.M., W.D.S., Fectiveness.

METHODS

We conducted a 1-year randomized trial in an academic medical ICU of the effects of nighttime staffing with in-hospital intensivists (intervention) as compared with nighttime coverage by daytime intensivists who were available for consultation by telephone (control). We randomly assigned blocks of 7 consecutive nights to the intervention or the control strategy. The primary outcome was patients' length of stay in the ICU. Secondary outcomes were patients' length of stay in the hospital, ICU and in-hospital mortality, discharge disposition, and rates of readmission to the ICU. For length-of-stay outcomes, we performed time-to-event analyses, with data censored at the time of a patient's death or transfer to another ICU.

RESULTS

A total of 1598 patients were included in the analyses. The median Acute Physiology and Chronic Health Evaluation (APACHE) III score (in which scores range from 0 to 299, with higher scores indicating more severe illness) was 67 (interquartile range, 47 to 91), the median length of stay in the ICU was 52.7 hours (interquartile range, 29.0 to 113.4), and mortality in the ICU was 18%. Patients who were admitted on intervention days were exposed to nighttime intensivists on more nights than were patients admitted on control days (median, 100% of nights [interquartile range, 67 to 100] vs. median, 0% [interquartile range, 0 to 33]; P<0.001). Nonetheless, intensivist staffing on the night of admission did not have a significant effect on the length of stay in the ICU (rate ratio for the time to ICU discharge, 0.98; 95% confidence interval [CI], 0.88 to 1.09; P=0.72), ICU mortality (relative risk, 1.07; 95% CI, 0.90 to 1.28), or any other end point. Analyses restricted to patients who were admitted at night showed similar results, as did sensitivity analyses that used different definitions of exposure and outcome.

CONCLUSIONS

In an academic medical ICU in the United States, nighttime in-hospital intensivist staffing did not improve patient outcomes. (Funded by University of Pennsylvania Health System and others; ClinicalTrials.gov number, NCT01434823.)

Care Division, Department of Medicine (M.P.K., B.D.F., L.M.B., M.E.M., W.D.S., R.N.B., J.H.-F., S.D.H.), Center for Clinical Epidemiology and Biostatistics (E.C., M.E.M., N.B.G., M.O.H., S.D.H.), and Department of Medical Ethics and Health Policy (S.D.H.), Perelman School of Medicine; the Leonard Davis Institute of Health Economics (M.P.K., D.S.S., S.D.H.); the Wharton School (D.S.S.); the P30 Roybal Center on Behavioral Economics and Health (E.C., S.D.H.); and the Fostering Improvement in End-of-Life Decision Science (FIELDS) Program (E.C., M.E.M., N.B.G., M.O.H., S.D.H.) — all at the University of Pennsylvania, Philadelphia. Address reprint requests to Dr. Halpern at the Perelman School of Medicine, University of Pennsylvania, 719 Blockley Hall, 423 Guardian Dr., Philadelphia, PA 19104-6021, or at shalpern@exchange.upenn

This article was published on May 20, 2013 at NEJM.org.

N Engl J Med 2013.
DOI: 10.1056/NEJMoa1302854
Copyright © 2013 Massachusetts Medical Society.

OST STUDIES SUGGEST THAT INTENsivist physicians improve patient outcomes in intensive care units (ICUs).¹⁻³ It is thus tempting to conclude that a "doseresponse effect" might exist, such that greater exposure to intensivists would be associated with even better outcomes.⁴ Indeed, some authors argue that 24-hour presence of seasoned intensivists at the bedside of patients would improve diagnostic and therapeutic efficiency, particularly for high-risk patients.⁵⁻⁷ As a result, many ICUs, including one third of academic ICUs in the United States⁸ and nearly three quarters of ICUs in Europe,^{9,10} use in-hospital intensivist staffing at night.

Before-and-after studies of nighttime intensivist staffing in the United States, United Kingdom, and Canada have yielded mixed results.11-13 A recent multicenter, retrospective cohort study showed that among 22 U.S. ICUs with "low-intensity" daytime physician staffing (i.e., patients were not routinely cared for by intensivists during the day), ICUs that employed in-hospital intensivists at night had lower risk-adjusted mortality than did ICUs without nighttime intensivists.¹⁴ Among 27 ICUs that used recommended "high-intensity" daytime physician staffing (i.e., mandatory involvement of intensivists as primary physicians or consultants), 15 no such benefits were shown. 14 Given the limitations of observational studies, concerns about the costs of nighttime intensivist staffing,16,17 and the uncertain effect of nighttime intensivist staffing on the education and training of residents,18 we conducted a randomized clinical trial of nighttime intensivist staffing in a U.S. academic medical ICU that had highintensity daytime staffing and continuous coverage by medical residents.

METHODS

STUDY DESIGN AND OVERSIGHT

We conducted the Study to Understand Nighttime Staffing Effectiveness in a Tertiary Care ICU (SUNSET-ICU) in the medical ICU (MICU) of the Hospital of the University of Pennsylvania. The trial compared nighttime (7 p.m. to 7 a.m.) staffing with in-hospital intensivists plus the usual complement of medical residents (intervention) with nighttime staffing with in-hospital residents alone (control). Nighttime intensivists were attending physicians who were board-certified or board-eligible in critical care medicine. At night during the control periods, daytime intensivists and fellows were available for consultation by telephone. The study was approved by the institutional review board at the University of Pennsylvania, which granted a waiver of the requirement for informed consent. The protocol of the study is available with the full text of this article at NEJM.org. The first author vouches for the accuracy and completeness of the data and for the fidelity of the study to the protocol.

STUDY SETTING AND POPULATION

The MICU of the Hospital of the University of Pennsylvania is a 24-bed ICU and regional referral center for acutely ill patients. There are additional beds in another ICU that are occasionally occupied by MICU patients. The MICU is a "closed" unit; responsibility for the care of all admitted patients is transferred to one of two teams, each of which comprises one intensivist, one critical care fellow, six medical residents, and one advanced practitioner, all of whom are typically present from 7 a.m. through at least 6 p.m. Daytime intensivists rotated in 14-day blocks, and three medical residents staffed the ICU nightly. Residents were expected to review all new admissions and critical events with a fellow, an intensivist, or both, in person or by telephone within 1 hour. The default ratio of patients to nurses in this unit is 2:1, with a 1:1 ratio for a median of 2 patients daily (typically patients who require nursing-intensive clinical protocols).

We enrolled all patients who were admitted to the MICU service over the course of 1 year, from September 12, 2011, through September 11, 2012, and conducted in-hospital follow-up for an additional 90 days. For patients readmitted to the MICU within the same hospitalization, we analyzed only the first admission. We excluded patients who were admitted during the winter holiday block (December 17, 2011 through January 2, 2012), because we did not perform randomization of nighttime staffing during that period. We also excluded patients for whom we did not have Acute Physiology and Chronic Health Evaluation (APACHE) III scores (which we used for severity adjustment¹⁹) owing either to an ICU length of stay shorter than 4 hours (making them ineligible for APACHE calculation) or to missing data and patients who had a brief ICU admission that did not include nighttime hours (Fig. 1).

RANDOMIZATION AND INTERVENTIONS

A day was defined throughout the study as 7:00 a.m. through 6:59 a.m. the following calendar day. We randomly assigned 1-week blocks (7 consecutive days) to the control or intervention nighttime staffing model. The allocation of weeks was determined by the generation of an electronic number, with an assignment probability of 50% to each group. We stratified randomization within 2-week blocks that were determined by the daytime intensivists' schedules to mitigate potential confounding by daytime intensivists. We randomly assigned staffing by week rather than by night to enrich the analyses with patients who were exposed predominantly to the intervention or the control staffing model throughout their stay in the ICU, so that results would better reflect the effects of the intervention in practice.

Daytime staffing was constant. On control nights, the two daytime intensivists and critical care fellows maintained primary responsibility for all patients and were available by telephone to in-hospital residents and nurses. On intervention nights, a single intensivist was physically present in the MICU from 7 p.m. to 7 a.m. and assumed primary responsibility for all patients. The intensivist was expected to perform timely in-person evaluations and write notes for all newly admitted patients and other patients whose condition deteriorated. Nighttime intensivists, like residents, had a call room adjacent to the MICU for use when they were not actively engaged in patient care. Nighttime intensivists were drawn voluntarily from the pool of daytime intensivists, excluding those on service, and each nighttime intensivist typically covered no more than 1 night per week.

STUDY VARIABLES

The primary exposure variable was nighttime staffing on the first day of a patient's admission. The primary outcome was the patient's length of stay in the ICU, defined as the time from ICU admission to ICU discharge. Secondary outcomes were the patient's length of stay in the hospital, defined as the time from ICU admission to hospital discharge; mortality in the ICU; in-hospital mortality; the probability of a patient being discharged from the hospital to home; and readmission of a patient to the ICU within 48 hours after discharge from the unit to a hospital ward. 9,20 Patients who were transferred to an inpatient hospice facility were categorized in primary analyses

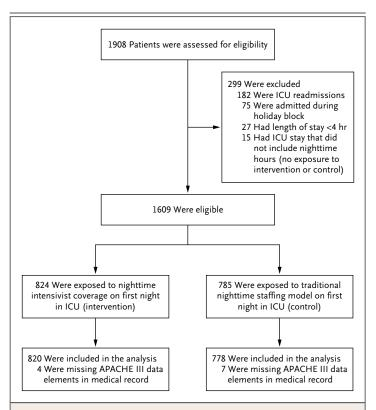


Figure 1. Eligibility of the Patients and Their Exposure to Intervention or Control Model.

APACHE denotes Acute Physiology and Chronic Health Evaluation, and ICU intensive care unit.

as having died at the time of discharge from the ICU. Patients who were transferred to home hospice were categorized in primary analyses as alive at the time of discharge, because these patients typically live longer, and dying at home is commonly viewed as a favorable outcome.²¹

COMPLEMENTARY DATA

Daytime intensivists and fellows reported their nighttime workload in daily diaries. Nighttime intensivists completed paper-based questionnaires at the end of each shift that assessed their activities. Residents who were assigned to the MICU during the first 6 months of the study provided their perceptions about nighttime intensivist staffing by completing a Web-based survey (see the Methods section in the Supplementary Appendix, available at NEJM.org).

STATISTICAL ANALYSIS

We used Cox multivariable models to assess the effects of the intervention on the length of stay in

the ICU, censoring a patient's data at the time of death, at the time of transfer to another ICU or acute care hospital, or after 90 days. We prespecified that all analyses would be adjusted for APACHE III score and the source of ICU admission (e.g., outside hospital, in-hospital floor, or emergency department). We used similar analyses to examine the length of stay in the hospital. We assessed the proportional-hazards assumption by testing whether the Schoenfeld residuals were associated with time.²²

We also assessed relationships between the primary exposure variable and the four dichotomous secondary outcomes, using generalized linear regression with a log link, normal distribution, and robust variance estimator to estimate the relative risks.23 For analyses of readmission to the ICU, we defined the exposure as the staffing on the night of or immediately preceding the patient's discharge from the ICU; this analysis was restricted to patients who were discharged to a general ward. All analyses were performed according to the intention-to-treat principle, such that if a night was assigned to the intervention but the assigned intensivist was unavailable (e.g., owing to illness), the night was still analyzed as an intervention night.

We conducted several prespecified restricted and sensitivity analyses. First, we repeated our main analyses among patients who were admitted at night, since we reasoned that such patients would be most susceptible to the effects of nighttime staffing. For these restricted analyses, we included patients who were admitted during the period from 5:00 p.m. through 4:59 a.m., because these patients were routinely evaluated by intensivists on intervention nights. Second, the availability of beds on the wards could affect the length of stay in the ICU; therefore, for patients who were discharged to a general ward, we recalculated the length of stay in the ICU as the time from ICU admission until the patients were deemed ready for ICU discharge, as determined by an electronic request for a bed in the general ward. Third, we recoded the discharge disposition of all patients who were discharged to home-based hospice care as deaths, a practice consistent with that in previous studies.14

Fourth, we redefined the exposure variable as a time-varying covariate representing the cumulative proportion of nights exposed to the intervention.^{24,25} On each day of a patient's stay in the ICU, the cumulative exposure was calculated as the number of intervention nights divided by the total number of nights up to that day. Fifth, we repeated the analyses including only the patients whose entire length of stay in the ICU involved either 100% or 0% exposure to the intervention, thus maximizing the contrast between the groups. Finally, to account for the interrelatedness of length of stay in the ICU and death in the ICU, we evaluated a composite outcome in which ICU deaths were ranked as the worst possible outcome on a length-of-stay scale.²⁶

We also tested whether the effect of the intervention was modified in two prespecified subgroup analyses. First, we examined whether the effects of nighttime intensivist staffing differed according to the patients' severity of illness by testing the interaction between the primary exposure variable and patients' APACHE III scores. Second, we tested whether the effects of night-time intensivist staffing differed when the ICU was staffed with less experienced residents (i.e., the "July effect" by comparing the period of "relatively experienced residents" (September 12, 2011, through June 30, 2012) with the period of "relatively inexperienced residents" (July 1, 2012, through September 11, 2012).

We estimated that with a sample of 1408 patients (4 eligible patients per day for 1 year, excluding the winter holiday block), the primary analysis would have 86% power to detect a rate ratio of 1.2 for the outcome of time to ICU discharge, at a two-sided significance level of 0.05. All the analyses were performed with the use of Stata software, version 12.0 (StataCorp) and SAS software, version 9.3 (SAS Institute).

RESULTS

The study period included 352 nights, 175 of which (50%) were randomly assigned to the intervention; nighttime intensivists staffed 166 (95%) of the intervention nights. A total of 1598 patients were included in the analyses (Fig. 1), of whom 970 (61%) were admitted at night (Table 1, and Table S1 in the Supplementary Appendix). The median APACHE III score (with scores ranging from 0 to 299 and higher scores indicating more severe illness) was 67 (interquartile range, 47 to 91), and the median length of stay in the ICU was 52.7 hours (interquartile range, 29.0 to 113.4).

A total of 381 patients (24%) died in the hospital, including 293 (18%) who died in the ICU.

Nighttime intensivists were generally younger than the daytime intensivists (Table S2 in the Supplementary Appendix), although most (82%) also worked as daytime intensivists during the study period. Nighttime intensivists completed post-shift questionnaires on 116 intervention nights (66%) and reported evaluating a median of 4 (interquartile range, 3 to 5) new patients and 2 (interquartile range, 1 to 3) previously admitted patients per night (Table S3 in the Supplementary Appendix). During the control nights, the at-home intensivists received a median of 2 (interquartile range, 1 to 3) calls each night, and the critical care fellows received a median of 2 (interquartile range, 0 to 3) calls each night (Table S4 in the Supplementary Appendix).

Patients who were admitted on intervention days had greater cumulative exposure to nighttime intensivists than did patients who were admitted on control days (median, 100% of nights [interquartile range, 67 to 100] vs. median, 0% [interquartile range, 0 to 33]; P<0.001). Staffing with nighttime intensivists did not have a significant effect on the length of stay in the ICU (rate ratio for ICU discharge, 0.98; 95% confidence interval [CI], 0.88 to 1.09; P=0.72) (Fig. 2A). In this study, the rate ratio refers to the instantaneous rate of discharge from the ICU in the intervention group divided by the instantaneous rate of discharge from the ICU in the control group, such that a rate ratio greater than 1 would indicate that the intervention shortened the time to ICU discharge. The findings were similar in analyses that were restricted to patients admitted at night (hazard ratio, 0.98; 95% CI, 0.84 to 1.13; P=0.74) (Fig. 2B), and in several sensitivity analyses (Table 2). The results were also similar in the rank-based analysis of length of stay in the ICU, in which deaths were coded as the longest possible length of stay (P=0.51).

Nighttime intensivist staffing also had no significant effect on the length of stay in the hospital (median, 174 hours [interquartile range, 91 to 361] in the intervention group vs. 166 hours [interquartile range, 84 to 328] in the control group; rate ratio, 0.91; 95% CI, 0.82 to 1.02; P=0.12) or on ICU mortality, hospital mortality, readmission to the ICU among ICU survivors, or discharge to home (Table 3). Analyses that were restricted to patients admitted at night also showed

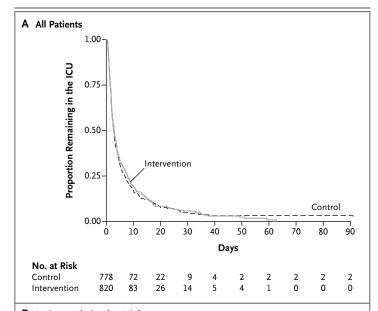
Table 1. Characteristics of the Study Population.*				
Characteristic	Intervention (N = 820)	Control (N = 778)		
Male sex — no. (%)	454 (55)	422 (54)		
Age — yr				
Median	60	60		
Interquartile range	48–69	49–70		
APACHE III score†				
Median	67	67		
Interquartile range	47–93	47–91		
Interventions during stay in the ICU — no. (%)				
Mechanical ventilation	338 (41)	300 (39)		
Vasopressor administration	220 (27)	191 (25)		
Hemodialysis	123 (15)	109 (14)		
Source of admission — no. (%)				
Emergency department or direct admission	383 (47)	367 (47)		
Intrahospital transfer from general floor	295 (36)	306 (39)		
Intrahospital transfer from another ICU	53 (6)	36 (5)		
Interhospital transfer	89 (11)	69 (9)		
Admission at night, 5:00 p.m4:59 a.m. — no. (%)	500 (61)	470 (60)		

^{*} There were no significant differences (at P<0.05) between the intervention and control groups in any of the characteristics listed here.

no significant effects of nighttime intensivist staffing.

The patients' APACHE III score did not modify the effect of the intervention on the length of stay in the ICU (P=0.28 for interaction) (Table S5 in the Supplementary Appendix). The effects of the intervention on the length of stay in the ICU were also similar during periods in which residents were more experienced and those in which residents were less experienced (Table S6 in the Supplementary Appendix). There was significant heterogeneity in the effect of the intervention on readmission to the ICU during the two periods (P=0.03 for interaction). However, the intervention was not associated with significantly fewer readmissions during the inexperiencedresident period (relative risk for readmission, 0.58; 95% CI, 0.10 to 3.39), and the heterogeneity was due, in part, to a nonsignificantly higher

[†] APACHE III scores range from 0 to 299, with higher scores indicating more severe illness.



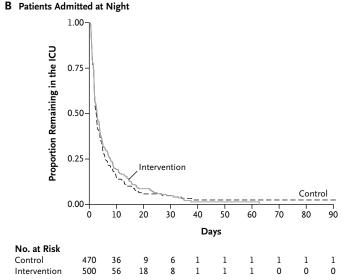


Figure 2. Kaplan–Meier Curves for Time to Discharge from the ICU. The time to discharge from the ICU is shown for all the patients (Panel A) and for only patients who were admitted to the ICU at night (Panel B), according to whether they were admitted to the ICU on a night with in-house intensivist staffing (intervention) or on a night with traditional nighttime coverage by residents (with daytime intensivists available for consultation by telephone) (control).

readmission rate with the intervention during the experienced-resident period (relative risk for readmission, 1.94; 95% CI, 0.87 to 4.30).

The Web-based surveys were completed by 41 of 91 eligible residents (45%). A majority of residents reported that the presence of nighttime intensivists improved the quality of care as perceived by the resident, provided support to resi-

dents, permitted appropriate resident autonomy, and improved the educational experience (Table S7 in the Supplementary Appendix).

DISCUSSION

In this single-center randomized trial of in-hospital nighttime intensivist staffing in an academic medical center in the United States, we found no evidence that this staffing model, as compared with nighttime telephone availability of the daytime intensivist, had a significant effect on length of stay in the ICU or hospital, ICU or in-hospital mortality, readmission to the ICU, or the probability of discharge to home. We also observed no significant benefits of the intervention in subgroups of patients for whom we had hypothesized the greatest effects: patients admitted at night, those with the most severe illness at the time of ICU admission, and those admitted during the period when the residents were least experienced. These findings are consistent with a multicenter observational study that suggested that in hospitals with high-intensity daytime intensivist staffing, the presence of nighttime intensivists did not reduce mortality.14 The current trial extends this work by removing the potential for ICU-level and patient-level confounding and by documenting the lack of significant effects on a broad range of outcomes.

There are several possible explanations for the lack of significant benefit of nighttime intensivists in this study. First, there may be limited room for improvement in ICUs that have daytime intensivist staffing, particularly if the benefits of daytime intensivist staffing derive from better ICU-wide processes of care. 9,28 Second, nighttime intensivist staffing may be associated with discontinuity of care for some patients, offsetting benefits for other patients. Third, in the staffing model and setting that we studied, bedside intensivists may not add to the quality of care provided by well-trained resident physicians who have telephone access to intensivists. Finally, nighttime intensivists may truly have an effect on mortality in a small number of patients, but such patients may be so few in number that detecting these benefits would require a much larger study. Future research that investigates these and other potential explanations could inform broader debates about the best ways to use a limited intensivist workforce.29,30

We also found that most residents believed

Table 2. Primary, Restricted, and Sensitivity Analyses of the Effect of the Intervention.*							
Analysis and Exposure Variable	Population†	Outcome Measured	Rate Ratio (95% CI)‡	P Value			
Primary							
Intensivist staffing on first night	All patients	Time to ICU discharge	0.98 (0.88-1.09)	0.72			
Restricted							
Intensivist staffing on first night	Patients admitted at night	Time to ICU discharge	0.98 (0.84–1.13)	0.74			
Sensitivity							
Intensivist staffing on first night	All patients	Time to request for bed in general ward	0.97 (0.87–1.08)	0.56			
Intensivist staffing on first night	All patients	Time to ICU discharge, with patients transferred to hospice facility categorized as having died	0.97 (0.87–1.09)	0.61			
Cumulative proportion of nights exposed to the intervention§	All patients	Time to ICU discharge	0.92 (0.81–1.04)	0.18			
100% vs. 0% intensivist staffing	Patients with all or no expo- sure to intervention	Time to ICU discharge	0.98 (0.86–1.12)	0.81			

^{*} All the analyses were adjusted for APACHE III score and source of ICU admission (e.g., outside hospital, in-hospital floor, or emergency department).

that nighttime intensivists improved their educational experience and provided desirable support for decision making. These findings are tempered by the positive framing of the questions in our survey and the modest response rate. Nonetheless, academic centers may wish to consider residents' perspectives in choosing to adopt or retain this staffing model.

A strength of this randomized trial is that it took place in an ICU in which 61% of admissions occurred at night. If nighttime intensivists were effective, it is likely that they would be particularly effective in an ICU with such a large nighttime workload. In addition, by randomly assigning weeks rather than individual nights, we ensured that our contrast would meaningfully represent the presence or absence of year-round nighttime intensivist staffing.

An important limitation of this study is that it was performed in a single, academic medical ICU in the United States that had round-the-clock coverage by reasonably well-trained residents. Our results may be generalizable to U.S. academic ICUs with high-intensity daytime staffing, which have been among the early adopters of nighttime intensivist staffing in the United States. How-

ever, our study does not address whether nighttime intensivist staffing may provide benefits in community ICUs, ICUs without high-intensity daytime staffing, ICUs with fewer or less well-trained residents, or ICUs in other countries.

Second, our nighttime workforce may differ with respect to age, frequency of shifts, or other characteristics from workforces that are employed or considered elsewhere. It is uncertain whether different nighttime staffing models would affect patient outcomes.

Third, although we evaluated several outcomes, the presence of nighttime intensivists may affect other outcomes such as physician burn-out, staff satisfaction, patient and family experiences, objectively measured educational outcomes, and the incidence of malpractice claims. In addition, outcomes external to the ICU were not measured, such as the possible role of nighttime intensivists in helping hospitals meet quality benchmarks.¹⁵

In summary, this randomized trial in an ICU with high-intensity staffing during the day failed to identify benefits to adding intensivists at night. The compelling face validity of nighttime intensivist staffing has probably spurred the widespread adoption of this staffing model.^{8,10} How-

[†] The total population (all patients) comprised 1598 patients. A total of 970 patients were admitted at night from (5:00 p.m. through 4:59 a.m.), and 1072 patients had either all or no exposure to the intervention.

[‡] In this study, the rate ratio refers to the instantaneous rate of discharge from the ICU in the intervention group divided by the instantaneous rate of discharge from the ICU in the control group, such that a rate ratio greater than 1 would indicate that the intervention shortened the time to ICU discharge.

[§] On each day of a patient's stay in the ICU, the cumulative exposure was calculated as the number of intervention nights divided by the total number of nights up to that day.

Table 3. Secondary Outcomes.*				
Outcome	Intervention	Control	Relative Risk with Intervention (95% CI)†	P Value
ICU mortality	110.71010	7710. (70)		
All patients	154/820 (19)	139/778 (18)	1.07 (0.90–1.28)	0.45
Patients admitted at night	90/500 (18)	81/470 (17)	1.02 (0.82–1.27)	0.88
Hospital mortality				
All patients	203/820 (25)	177/778 (23)	1.08 (0.93-1.25)	0.33
Patients admitted at night	122/500 (24)	103/470 (22)	1.06 (0.88–1.28)	0.51
Discharge home from the hospital				
All patients	317/820 (39)	314/778 (40)	0.95 (0.85–1.07)	0.41
Patients admitted at night	190/500 (38)	197/470 (42)	0.94 (0.82-1.09)	0.44
ICU readmission within 48 hr‡				
All patients	32/602 (5)	21/630 (3)	1.56 (0.84–2.89)	0.16
Patients discharged at night	20/324 (6)	14/356 (4)	1.36 (0.53–3.47)	0.52

^{*} For all secondary outcomes except for readmissions, the exposure to intervention or control staffing was considered to be the exposure to the staffing model that was in place on the day of admission. For readmissions, the exposure to intervention or control was considered to be the exposure to the staffing model that was in place at time of discharge or, for daytime discharges, during the preceding night. Night admissions were considered to be admissions between 5:00 p.m. and 4:59 a.m. The reference for all the analyses is the control group.

ever, nighttime intensivist staffing may also be one of several expensive medical practices that have been adopted without a supportive evidence base.³¹ Because the adoption of nighttime intensivist staffing by hospitals with plentiful resources may siphon intensivists away from hospitals with fewer resources,^{17,18} rigorous evaluation of the model is needed in settings that were not evaluated in this study.

Supported by the University of Pennsylvania Health System and by pilot grants (to Dr. Halpern) from the Roybal Center for Behavioral Economics and Health, National Institute on Aging, National Institutes of Health (P30AG034546), and the Department of Medical Ethics and Health Policy, University of Pennsylvania.

Disclosure forms provided by the authors are available with the full text of this article at NEJM.org.

We thank the personnel at Penn Data Store, the Penn Medicine data warehouse, for assistance with obtaining and managing the clinical and operational data used in this study; and Dr. P.J. Brennan for guidance throughout the study period.

REFERENCES

- 1. Hanson CW III, Deutschman CS, Anderson HL III, et al. Effects of an organized critical care service on outcomes and resource utilization: a cohort study. Crit Care Med 1999;27:270-4.
- **2.** Pronovost PJ, Angus DC, Dorman T, Robinson KA, Dremsizov TT, Young TL. Physician staffing patterns and clinical outcomes in critically ill patients: a systematic review. JAMA 2002;288:2151-62.
- **3.** Vincent JL. Need for intensivists in intensive-care units. Lancet 2000;356: 695-6
- **4.** Rubenfeld GD, Angus DC. Are intensivists safe? Ann Intern Med 2008;148: 877-9
- 5. Burnham EL, Moss M, Geraci MW.

- The case for 24/7 in-house intensivist coverage. Am J Respir Crit Care Med 2010; 181:1159-60.
- **6.** Cartin-Ceba R, Bajwa EK. 24-Hour on-site intensivist in the intensive care unit: yes. Am J Respir Crit Care Med 2010; 181:1279-80.
- **7.** Gajic O, Afessa B. Physician staffing models and patient safety in the ICU. Chest 2009;135:1038-44.
- **8.** Diaz-Guzman E, Colbert CY, Mannino DM, Davenport DL, Arroliga AC. 24/7 In-house intensivist coverage and fellowship education: a cross-sectional survey of academic medical centers in the United States. Chest 2012;141:959-66.
- 9. Society of Critical Care Medicine

- Quality Indicators Committee. Candidate critical care quality indicators. Anaheim, CA: Society of Critical Care Medicine, 1995.
- **10.** Vincent JL, Suter P, Bihari D, Bruining H. Organization of intensive care units in Europe: lessons from the EPIC study. Intensive Care Med 1997;23:1181-4.
- 11. Blunt MC, Burchett KR. Out-of-hours consultant cover and case-mix-adjusted mortality in intensive care. Lancet 2000; 356:735-6.
- 12. Gajic O, Afessa B, Hanson AC, et al. Effect of 24-hour mandatory versus ondemand critical care specialist presence on quality of care and family and provider satisfaction in the intensive care unit of a

[†] A relative risk of more than 1 indicates that a greater proportion of patients in the intervention group had the outcome, whereas a relative risk of less than 1 indicates that a greater proportion of patients in the control group had the outcome. ‡ The analyses of ICU readmissions were restricted to patients who were discharged to floor locations within the hospital.

- teaching hospital. Crit Care Med 2008;36: 36-44.
- **13.** Garland A, Roberts D, Graff L. Twenty-four-hour intensivist presence: a pilot study of effects on intensive care unit patients, families, doctors, and nurses. Am J Respir Crit Care Med 2012;185:738-43.
- 14. Wallace DJ, Angus DC, Barnato AE, Kramer AA, Kahn JM. Nighttime intensivist staffing and mortality among critically ill patients. N Engl J Med 2012;366: 2093-101. [Erratum, N Engl J Med 2012; 367:881.]
- **15.** Factsheet: ICU physician staffing (IPS). Washington, DC: The Leapfrog Group (http://www.leapfroggroup.org/media/file/FactSheet_IPS.pdf).
- **16.** Jones SF, Gaggar A. Is there a doctor in the house? The downside of 24/7 attending coverage in academic intensive care units. Am J Respir Crit Care Med 2010;181:1280-1.
- 17. Kahn JM, Hall JB. More doctors to the rescue in the intensive care unit: a cautionary note. Am J Respir Crit Care Med 2010;181:1160-1.
- **18.** Kerlin MP, Halpern SD. Twenty-four-hour intensivist staffing in teaching hospitals: tensions between safety today and safety tomorrow. Chest 2012;141:1315-20.

- **19.** Knaus WA, Wagner DP, Draper EA, et al. The APACHE III prognostic system: risk prediction of hospital mortality for critically ill hospitalized adults. Chest 1991;100:1619-36.
- **20.** Rhodes A, Moreno RP, Azoulay E, et al. Prospectively defined indicators to improve the safety and quality of care for critically ill patients: a report from the Task Force on Safety and Quality of the European Society of Intensive Care Medicine (ESICM). Intensive Care Med 2012; 38:598-605.
- **21.** Fields MJ. Approaching death, improving care at the end of life. Washington, DC: National Academy Press, 1997.
- **22.** Grambsch PM, Therneau TM. Proportional hazards tests and diagnostics based on weighted residuals. Biometrika 1994; 81:515-26.
- **23.** Cummings P. Methods for estimating adjusted risk ratios. Stata J 2009;9:175-96. **24.** Fisher LD, Lin DY. Time-dependent covariates in the Cox proportional-hazards regression model. Annu Rev Public Health 1999;20:145-57.
- **25.** Therneau T, Grambsch P. Statistics for biology and health modeling survival data: extending the Cox model. New York: Springer, 2000.

- **26.** Rosenbaum PR. The place of death in the quality of life. Stat Sci 2006;21:313-
- **27.** Young JQ, Ranji SR, Wachter RM, Lee CM, Niehaus B, Auerbach AD. "July effect": impact of the academic year-end changeover on patient outcomes: a systematic review. Ann Intern Med 2011;155: 309-15.
- **28.** Kahn JM, Brake H, Steinberg KP. Intensivist physician staffing and the process of care in academic medical centres. Oual Saf Health Care 2007;16:329-33.
- **29.** Angus DC, Kelley MA, Schmitz RJ, White A, Popovich J Jr. Caring for the critically ill patient: current and projected workforce requirements for care of the critically ill and patients with pulmonary disease: can we meet the requirements of an aging population? JAMA 2000;284: 2762-70.
- **30.** Nguyen YL, Kahn JM, Angus DC. Reorganizing adult critical care delivery: the role of regionalization, telemedicine, and community outreach. Am J Respir Crit Care Med 2010;181:1164-9.
- **31.** Epstein K. Is spending on proton beam therapy for cancer going too far, too fast? BMJ 2012;344:e2488.

Copyright © 2013 Massachusetts Medical Society.



LETTER

Night-time intensivists - waste of resources or failure of process optimization?

Jukka Takala

See related commentary by Levy, http://ccforum.com/content/17/5/1008

Dr Levy [1] commented on the study of Kerlin and colleagues [2] on the relevance, or futility, of night-time intensivists. Kerlin and colleagues compared in-hospital night-time intensivists presence with night-time phone consultations by daytime intensivists (control) with regard to ICU length of stay, hospital mortality, and readmission rate. Randomized 7 day blocks of night-time intensivist presence versus control had no effect. Previously, Dr Levy found no association between high-intensity daytime staffing and mortality, and no benefit of night-time intensivists in high-intensity ICUs in a retrospective study [3]. Dr Levy suggests that 'it is time...to redirect the resources proposed for night-time intensivists elsewhere'. Conclusions on night-time intensivists, based on these two studies [2,3] may be misleading and premature.

Failure of specific resources in the ICU to influence outcomes is nothing new - monitoring technologies offer a prime example [4]. Resources, *per se*, make no difference,

whereas their correct use may. The same applies for human resources. Intensivist presence in the night-time is unlikely to influence length of stay or other outcomes, unless the processes within and beyond the ICU have been adjusted to profit from professional night-time decision-making. For example, weaning practices, decision and timing of extubation, and administrative delays in discharging patients can have a major impact on ICU length of stay. A few hours delay in extubation may prolong the ICU stay by 1 day. The difficulties in changing care processes are well known. For this, more than one intensivist is necessary. However, increased intensivist presence can enhance the optimization of multiple processes relevant to resource utilization and outcome [5].

Limited resources should be used optimally. Intensivist presence should be evaluated in the context of care processes - a failure to influence the process will inevitably fail to influence outcomes.

Authors' response

Mitchell M Levy

I appreciate the insightful comments of Professor Takala. Except for the 'misleading' comment, I agree with him: it is premature to draw any firm conclusions about the value of night-time intensivists from the current published literature. And yet, as I describe in my commentary, many in the field advocate for night-time intensivists, and many institutions have already adopted that model, at significant expense. This is true, despite the failure of the two most recently published studies, both in the *New England Journal of Medicine*, to convincingly demonstrate the beneficial impact of night-time intensivists on patient outcomes. The Kerlin study [2] was a negative randomized controlled trial, and the effect on outcomes observed in the

Wallace study [6] was limited to a small number of hospitals.

As Professor Takala pointed out, these uncertain outcomes may be because the processes of care in the institutions involved in published studies may not have been properly tailored to maximize impact from the presence of night-time intensivists. If this is the case, my assertion that it is premature to direct scarce resources to the hiring of night-time intensivists is even more accurate. Given the fiscal constraints evident in global health care systems, it is our responsibility as clinicians, researchers and administrators to direct resources to initiatives that are of proven benefit.

Competing interests

The authors declare that they have no competing interests.

Correspondence: jukka.takala@insel.ch Department of Intensive Care Medicine, University Hospital Bern (Inselspital), CH-3010, Bern, Switzerland



Published: 27 Dec 2013

References

- Levy MM: Intensivists at night: putting resources in the right place. Crit Care 2013, 17:1008.
- Kerlin MP, Small DS, Cooney E, Fuchs BD, Bellini LM, Mikkelsen ME, Schweickert WD, Bakhru RN, Gabler NB, Harhay MO, Hansen-Flaschen J, Halpern SD: A randomized trial of nighttime physician staffing in an intensive care unit. N Engl J Med 2013, 368:2201–2209.
- Levy MM, Rapoport J, Lemeshow S, Chalfin DB, Phillips G, Danis M: Association between critical care physician management and patient mortality in the intensive care unit. Ann Int Med 2008, 148:801–809.
- Vincent JL, Pinsky MR, Sprung CL, Levy M, Marini JJ, Payen D, Rhodes A, Takala J: The pulmonary artery catheter: in medio virtus. Crit Care Med 2008, 36:3093–3096.
- Jakob SM, Lubszky S, Friolet R, Rothen HU, Kolarova A, Takala J: Sedation and weaning from mechanical ventilation: effects of process optimization outside a clinical trial. J Crit Care 2007, 22:219–228.
- Wallace DJ, Angus DC, Barnato AE, Kramer AA, Kahn JM: Nighttime intensivist staffing and mortality among critically ill patients. N Engl J Med 2012, 366:2093–2101.

10.1186/cc13170

Cite this article as: Takala: Night-time intensivists - waste of resources or failure of process optimization? Critical Care 2013, 17:472